GPC Cardholder User Guide

The old PCARD site is being phased out to make way for the latest technology. Our new site is more user friendly, and much simpler! Please let us know if you have any questions.

*For best results, please use Google Chrome or Firefox.

URL: https://gpcv5.netdigitalsolutions.com/

Username: Government email address

Temporary password: will be sent to you upon request

Technical support

You can reach our technical support through your email or the bottom right-hand side of the website.

Instructions: **Type email address and hit enter.**

Our support team is available Monday through Friday 8am to 5pm eastern standard time. Your email will be answered in the order it was received. Turnaround time is typically 1 business day.

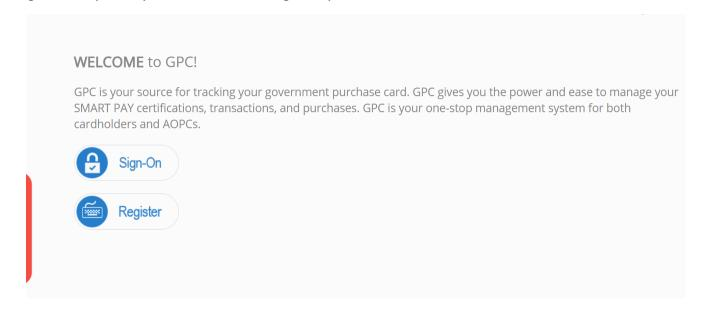
Support@netdigitalsolutions.com



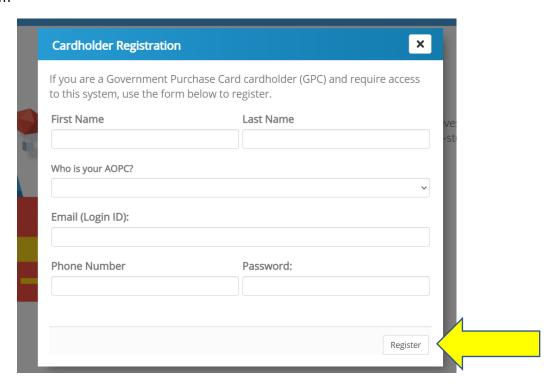
Logging in as a Cardholder

If you have not used the old GPC system, you must REGISTER before logging in.

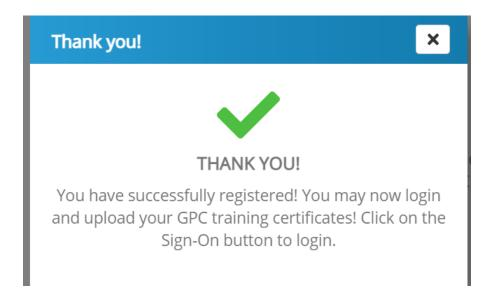
If you were using the old system, you do not need to register, you can SIGN IN.



Complete the Registration form

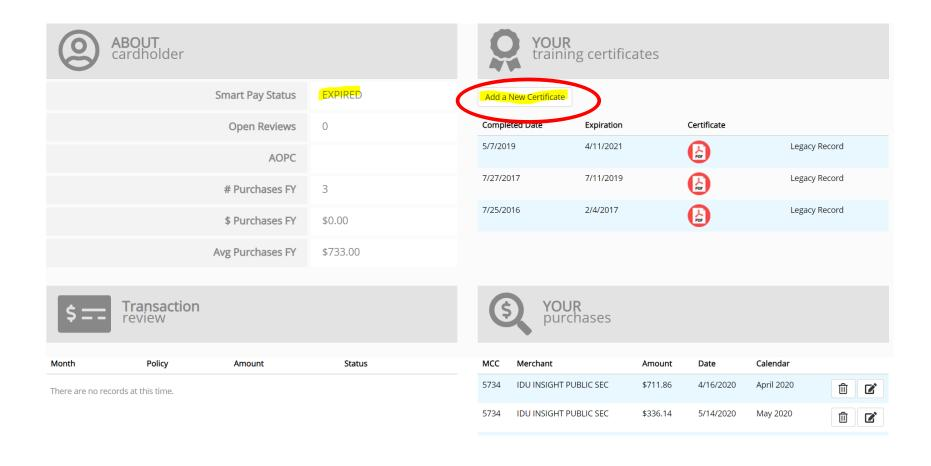


You will receive this message.

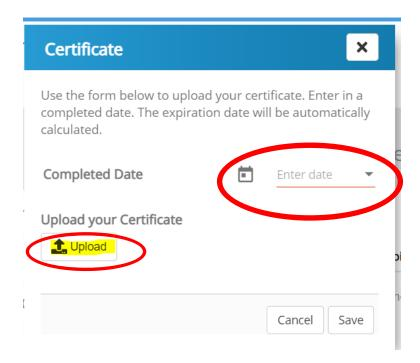


If you are cardholder, you will log in and see the following page.

*Notice your status, if expired, click on "Add a New Certificate".



This window will appear. Click "upload," and select the file from your computer. Next, enter a "completed date". Hit "Save".



You're Done!